

For after Sales support Contact: BDS FIRE Shepley House Restmor Way Hackbridge Surrey SM6 7AH Tel 020 8773 3377 E: info@bds-fire.co.uk W: www.bds-fire.co.uk



M700 Addressable Call Points Data Sheet



The M700 series with integral isolator, are call points designed to provide a manual alarm interface to NOTIFIER's fire alarm control panel.

Installation efficiency, flexibility and compliance with the latest standards are at the heart of the call point range.

Features

- Unique 'Plug & Play' installation concept
- Integral loop isolation
- Model available protected to IP67
- Re-settable operating element option
- Analogue addressable communications
- · Semi-Flush or surface mounting
- Fully compliant with EN54, Part 11
- Backward compatibility
- Integral LED

The unique 'plug and play' concept is designed specifically to reduce installation time by using a terminal block which can be wired during the initial installation cabling with a link (P102) to provide continuity for testing. During the commissioning phase, the links are removed and the terminal block is simply inserted into the connector at the back of the unit. No re-termination is required. Both break glass, supplied, and re-settable operating elements (PS230) can be used in the standard unit. Operation of the resettable element, as well as being indicated by the units LED, is also indicated by a yellow strip on the element which becomes visible when activated. With the addition of a hinged transparent cover (PS200) the element may be protected against accidental operation and may be further protected by using a cover seal (PS056) which requires breaking in order to operate the unit.

The call points use one of 99 possible addresses which is simply 'dialled in' using the two rotary decade switches on the rear of the unit.

A specialist test key may be inserted into the bottom of the unit to lower the glass and release the micro-switch and thus a full functional test is achieved.

Installation

The call points are suitable for semi-flush mounting as standard, for indoor use. This uses a single-gang electrical knock-out box in conjunction with a terminal tray (ETT-P) for isolated screen continuity connection. However if surface mounting is required, then a matching single terminal back box is also available (SR1T).

Mounting hardware and installation instructions are provided with each module.

This document is not intended to be used for installation purposes. Every care has been taken in the preparation of this document but no liability can be accepted for the use of the information therein. Design features may be changed or amended without prior notice. For more information, contact:

NOTIFIER. Charles Avenue, Burgess Hill, West Sussex, RH15 9UF. United Kingdom Phone: +44 (0) 1444 230 300 Fax: +44 (0) 1444 230 888 ISO9001 Design, Manufacture and Supply to Quality Manage

ment Systems Certified to ISO9001:1994



For after Sales support Contact: BDS FIRE Shepley House Restmor Way Hackbridge Surrey SM6 7AH Tel 020 8773 3377 E: info@bds-fire.co.uk W: www.bds-fire.co.uk



Addressable Manual Call Point M700KACI-FG

The M700KACI-FG with integral isolator, is a call point designed to provide a manual alarm interface to NOTIFIER's fire alarm control panel.

Installation efficiency, flexibility and compliance with the latest standards are at the heart of the call point range. The unique 'plug and play' concept is designed specifically to reduce installation time by using a terminal block which can be wired during the initial installation cabling with a link (P102) to provide continuity for testing. During the commissioning phase, the links are removed and the terminal block is simply inserted into the connector at the back of the unit. No re-termination is required.



Specifications

Addressable Manual Call Point M700KACI-FG

Mechanical Specification

· Dimensions:

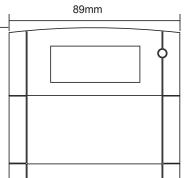
/iniciiolono.	
Semi-flush mounting:	
Height:	93 mm
Width:	89 mm
Depth:	27.5 mm
Surface mounting:	
Height:	93 mm
Width:	89 mm
Depth:	59.5 mm

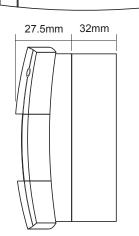
• Weight:

93mm

Flush Surface







Electrical Specification

- Current Consumption Quiescent: Alarm Current:
- Operating Voltage:

Environmental Specifications

- · Operating temperature
- Relative humidity:
- Ingress Protection (IP) Rating:

360μA 6mA 15 V to 30VDC maximum

-30°C to +70°C 0% to 95%, non-condensing IP24D



For after Sales support Contact: BDS FIRE Shepley House Restmor Way Hackbridge Surrey SM6 7AH Tel 020 8773 3377 E: info@bds-fire.co.uk W: www.bds-fire.co.uk



Addressable Waterproof Call Point M700WCP

This IP67 rated call point is available with integral isolator and designed to provide a manual alarm interface to Notifier fire alarm control panels where additional protection against the environment is necessary.

Installation efficiency, flexibility and compliance with the latest standards are at the heart of the call point range.

The unique 'plug and play' concept is designed specifically to reduce installation time by using a terminal block which can be wired during the initial installation cabling with a link (P102) to provide loop continuity for testing. During the commissioning phase, the links are removed and the terminal block is simply inserted into the connector at the back of the unit. No re-termination is required.



Specifications

Addressable Waterproof Call Point M700WCP-R/I/SG

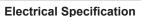
Mechanical Specification

Dimensions:	
Height:	
Width	

Width:	
Depth:	
A / - ! - - + -	

- Weight:
- Mounting hole centres:

93 mm 97.5 mm 71 mm 400 g (incl packaging) 60mm



- Quiescent (with isolator)
- Alarm Current:
- Operating Voltage:

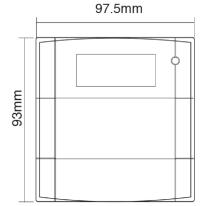
Environmental Specifications

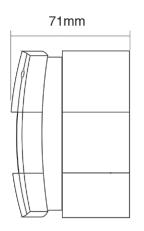
- Operating temperature:
- Storage temperature:
 - Relative humidity:
 - Ingress Protection (IP) Rating:

6mA 15 V to 30VDC maximum -30°C to +70°C

360µA

-30°C to +70°C -30°C to +70°C 0% to 95%, non-condensing IP67





Product Range at a Glance

	Part Number
Intelligent call point with isolator. Supplied with glass.	M700KACI-FG
Intelligent water resistant call point with isolator. Supplied with glass	M700WCP-R/I/SG
Semi-flush mounting call point terminal tray.	ETT-P
Surface mounting call point back box.	SR1T
Transparent hinged cover.	PS200
Call point cover seal (anti-tamper). Pack of 5.	PS056
Pack of 10 EN54 Pt.11 glasses.	KG1/N10/GL1293
Pack of 10 resettable elements.	PS230
Pack of 10 continuity links.	P102



For after Sales support Contact: BDS FIRE Shepley House Restmor Way Hackbridge Surrey SM6 7AH Tel 020 8773 3377 E: info@bds-fire.co.uk W: www.bds-fire.co.uk



Burgess Hill W. Sussex RH15 9UF

Charles Avenue | T: +44 (0) 116 246 2255 F: +44 (0) 116 246 2210 E: sales@notifierfiresystems.co.uk www.notifierfiresystems.co.uk